## New! e-SliM Linear

The innovative e-SliM Linear redefines the high-quality electric fireplace. Thanks to the strikingly low installation depth, you can now install the astonishingly real fire effect that is consisting of light and water vapor in even more places than ever before. Available in 3 widths, for an attractive enrichment of every wall, every concept, at every location. An endless opportunity to play responsibly with fire!

## Why opt for the e-SliM Linear:

- Unique three-dimensional fire image
- Adjustable multi-colour top lighting and flame colour
- Energy efficient, 0% emissions, 100% fire image
- No flue gas discharge required
- Installation can be done almost anywhere, low installation depth
- Patented Comfort\$aver heating system (max. 2 kW)
- Ultimate ease of use; manually, with remote control or app
- Available in 3 widths, up to more than 2 meters fire image

In short: 100% safe, fascinating and fully 3-dimensional flames. Unique and always different!

## LINEAR FIRE e-Slim | 1700/450 |



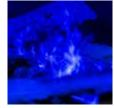
## **DECORATION OPTIONS**




Heating functionality:	Yes
Flue material:	-
Watts:	2200 W
Volts:	230-240 V
Water consumption:	0,45 l/h
Water pressure:	0,5-8 Bar
Water connection:	1/2" - 3/4"











Specifications

Exterior dimensions WxHxD in mm 1720 x 800 x 300

**Fire display WxHxD in mm** 1680 x 440

**System** e-SliM burner

**Decoration** Log set

Back walls Back wall smooth steel

**Remote** Via Flame Connect app and Bluetooth remote


Power 1,3 kW

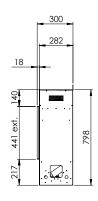
Operating system

Energy label

Options (at a surcharge)







www.faberfires.com